

Mi · Light Subordinate New Brand

DALI 5 IN 1 LED Strip Controller

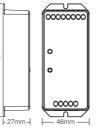
Model No.: DL5

Features

DL5 is a newly developed DALI dimming controller with the newest DALI standard protocol IEC62386. PWM dimming output with soft brightness dimming and fully compatibility. This controller can be compatible with single color, CCT, RGB,RGBW and RGB+CCT output mode.Connecting with up-and-down terminal to easily compatible with many kinds of lamps; widely used on hotel lighting and home lighting,etc.

Parameters

Model No.: DL5 Input Voltage: DC12V-24V Output: 6A/Channel Total Output Max: 15A Working Temperature: -20~60°C Input Signal: DALI Signal DALI Bus Standard: IEC62386 Connection: Common anode Size: 115*48*27mm Weight: 83g



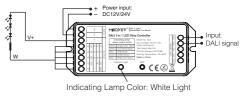
Indicating lamp showing instruction

Indicating Lamp Color	Output Mode	
White Light	Single Color Mode	
Yellow Light	Dual White Mode	
Red Light	RGB Mode	
Green Light	RGBW Mode	
Blue Light	RGB+CCT Mode	

Connect to LED strip diagram

1. Controller connect to Single Color LED strip diagram

Note: Controller must occupy one address with this output mode.

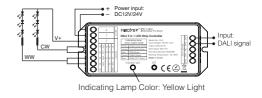


2. Controller connect to CCT LED strip diagram

Note: Controller must occuoy two DALI address to control cool white and warm white with this output mode.

i.e. set the address to 005


Address	5	6
Controlled Colors	Cold White	Warm White

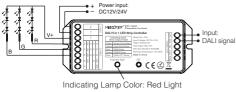


3. Controller connect to RGB LED strip diagram

Note: Controller must occupy 3 DALI address to control Red, Green and Blue color with this output mode.

i.e. set the address to 005





4. Controller connect to RGBW LED strip diagram

Note: Controller must occupy 4 DALI address to control Red, Green, Blue and White color with this output mode.

i.e. set the address to 005

Address	5	6	7	8
Controlled Colors	Red	Green	Blue	White

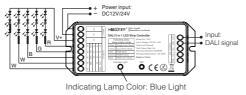


5. Controller connect to RGB+CCT LED strip diagram

Note: Controller must occupy 5 DALI address to control Red, Green, Blue, cool white and warm white color with this output mode.

i.e. set the address to 005

Address	5	6	7	8	9
Controlled Colors	Red	Green	Blue	Cold White	Warm White



Compatible with these DALI Dimming Panels

(Purchased separately)

For more details, pls read the dimming panels instruction.



Attention

- Please check whether the input voltage of the constant voltage power supply is in accordance with the controller, and please check the connection of both the cathode and anode, otherwise the controller will be broken.
- 2. Please don't connect wires with power on.

Please turn on again only when it is in right connection and no short circuit.

